

## Swapalease.com Auto Lease Trends Report 4th Quarter | 2021

A snapshot of the auto lease industry

#### **About The Report**

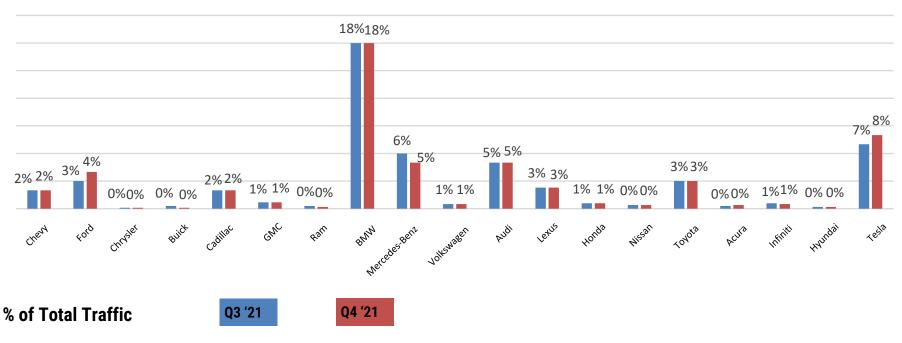
Swapalease.com studies lease market trends and consumer insights each quarter. In order to gain these insights the company studies a variety of lease market data, and takes the pulse of consumer appetites for leasing by presenting surveys to more than 2,500 drivers across the U.S.

The purpose of the report is to provide a deeper understanding to the industry on where U.S. auto lease activity is in the present market, and where it may be forecast to go in coming quarters.

Headquartered in Cincinnati, Ohio, Swapalease.com is the world's largest automotive lease marketplace and the pioneer in facilitating lease transfers online. More specifically Swapalease.com matches individuals who want to get out of their lease with people who are looking for short-term lease agreements. Prospective buyers can search the listings for the exact vehicle they want, and then register for a nominal fee, allowing them to use Swapalease.com's safe online system to contact the prospective seller and close the deal. For more information about Swapalease.com or how to exit your lease early, call 866-SWAPNOW or visit www.swapalease.com.





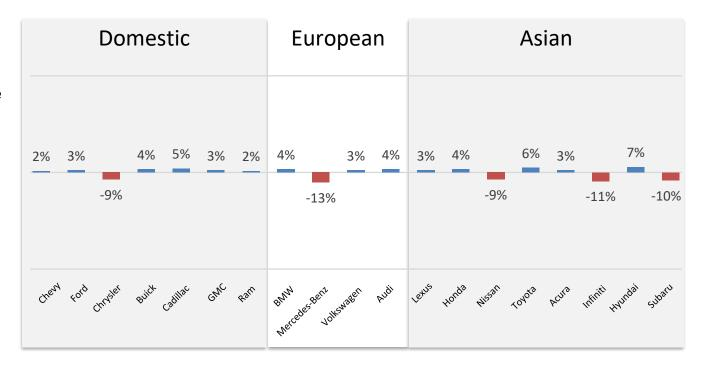


During Q4, most brands saw similar search traffic share on the site from the previous quarter. Tesla's share of search traffic grew slightly, while BMW remained the top searched brand on the Swapalease.com marketplace. Several brands at 0% share have less than 1% visibility overall on the marketplace.



#### **Q4 Searches by Brand**

In a year-over-year comparison of the fourth quarter, many brands saw an increase in search activity, while others in the domestic category saw declines.

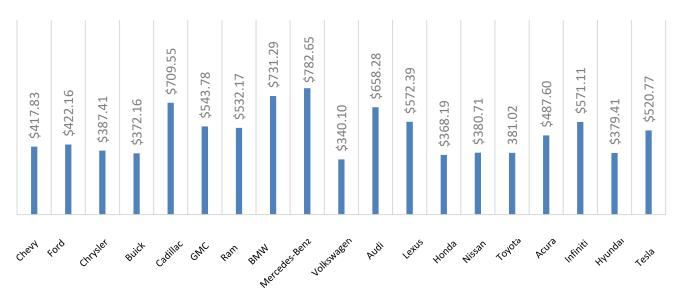


<sup>\*</sup>Compared to Q4 - previous year



#### Q4 Avg. Payment by Brand

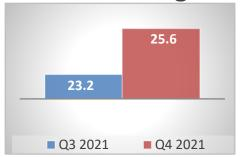
Americans paid an average of \$523.68 per month on their leases during the 4th quarter. Up from \$513.28 in the 3rd quarter.







# Months Remaining



Miles Remaining



#### **Incentives**



#### **Q4 Lease Trends**


The rising months remaining and miles remaining show that people are looking to escape their leases earlier, but also driving more.



Q4 Lease Snapshot (by gender)







■ Women

Men

**Incentives** 

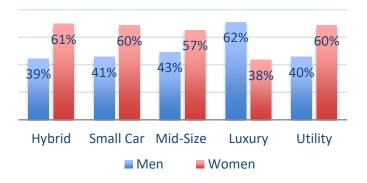
#### **Q4 Lease Trends**

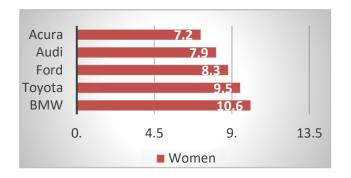
Women continue to look to escape their leases earlier in the lease contract than men. However, men continue to offer higher incentives on their vehicles.

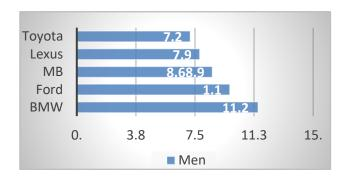
**Q3 Lease Profiles** 



#### WHAT THEY'RE LEASING



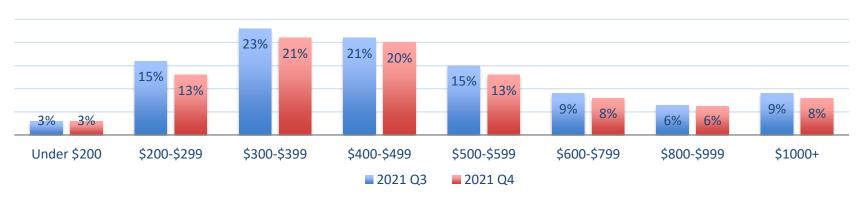




**04 Lease Profiles** 



#### WHAT THEY'RE PAYING



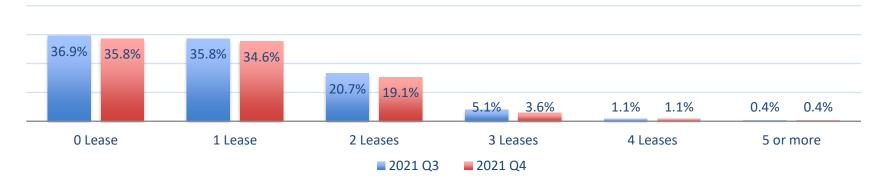
Average Payment Q3 vs. Q4



**04 Lease Profiles** 



#### **Number of Leases Per Household**

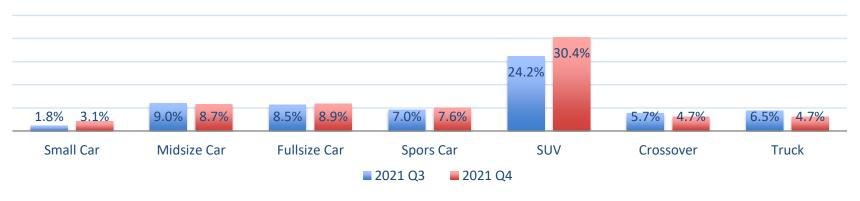


**Number of Leases Per Household** 

**04 Lease Profiles** 



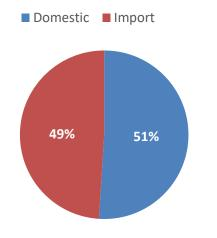
#### What Type of Lease Are You Driving?



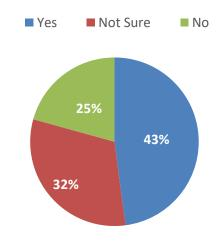
Type of Lease in the Driveway



**Q4 Lease Profiles** 

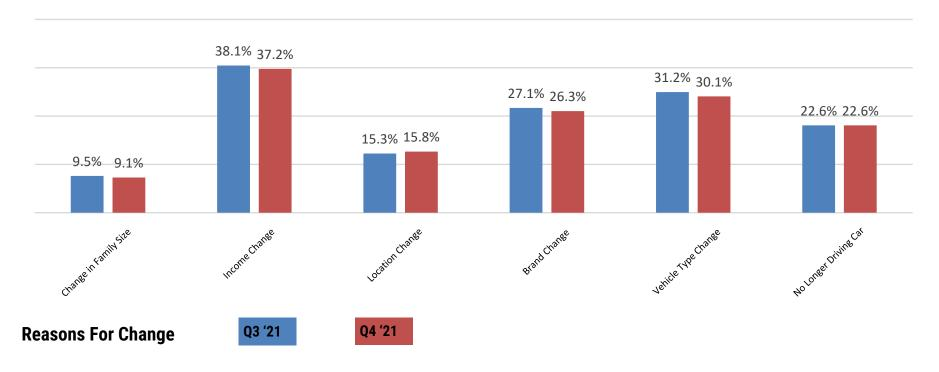


Type of Vehicle You'd Want to Lease

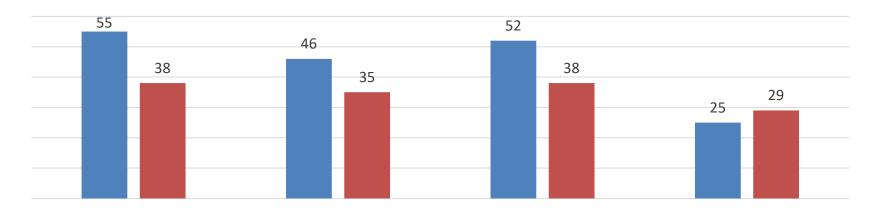


**Stay with the Same Brand?** 









Overall Confidence in the Economy

Confidence in Economy Looking Ahead

Confidence Level in Leasing A Vehicle Today Confidence in Leasing Versus a Year Ago

**Economy & Lease Confidence Indexes** 

Q3 '21

Q4 '21

